

It all started with a belief, and a purpose - a belief that there's no such feat which cannot be achieved, and a purpose to deliver the world's best products and services. 6 decades later, we're one of the largest, and the only premium tile brand in India. And we're only getting started

NITCO is the only company in the country to boast a state-of-the-art, fully-integrated, automated plant, with benchmark processing systems and the most advanced technology. We are also the only company with and automated sorting process. This ensures quality consistency with the least variations. Our plant houses the country's most advanced Lab, with skilled technicians, professionals and experts from across the globe, ensuring quality and standards par excellence.

But most importantly, our processes, systems and technology also offer one more extended feature-peace of mind. In an industry where minor defects and imperfections are a norm, we strive to offer quite the opposite. With NITCO you are assured minimum risk, and the best quality, at all times. A definitive proof of that comes in the goodwill we've created amidst the Architect and Dealer fraternity across the World.



600 x 1200 mm



Bottochino Ellis

Rio Bianco Beige

Rio Crema Dune

Burberry Creme

Burberry Fawn

Geneva

Moonstone Frost

Moonstone Graphite

600 x 600 mm

Nexus Cotto

Nexus Cotto Decor

Caprice

Siesta

Prada Blue

Prada Grey

Prada Sage

Riviera Grey

Carter Beige

Perla Bianco

Perla Creme

02








Rio Bianco Beige | 600 x 1200 mm | Matte













Burberry Fawn | 600 x 1200 mm | Matte










Geneva | 600 x 1200 mm | Carving










Moonstone Frost | 600 x 1200 mm | Matte









Nexus Cotto Decor | 600 x 600 mm | Matte Nexus Cotto | 600 x 600 mm | Matte Random Faces Random Faces



















Prada Grey | 600 x 600 mm | Matte



Random Faces








Prada Sage | 600 x 600 mm | Matte




Random Faces











Carter Beige | 600 x 600 mm | Matte

Perla Bianco | 600 x 600 mm | Matte







Perla Creme | $600 \times 600 \text{ mm}$ | Matte



NITCO



DURAdígi + DURAdígi | CERAMIX

NITCO

Technical Specifications

Test Description	Test Method	ISO 13006:2018 Specification	1200x600mm		
			1200mm side	600mm side	600x600mm
Deviation in Length & Width	ISO 10545-2	± 0.3% (Max 1.0mm)	± 0.08%	± 0.10%	± 0.20%
Deviation in Thickness	ISO 10545-2	± 5.0% (Max 0.5mm)	± 5%		± 5.0%
Straightness of sides	ISO 10545-2	± 0.3% (Max 0.8mm)	± 0.06%	± 0.10%	± 0.2%
Rectangularity	ISO 10545-2	± 0.3% (Max 1.5mm)	± 0.10%	± 0.10%	± 0.2%
Surface flatness	ISO 10545-2				
Centre Curvature	ISO 10545-2	± 0.4% (Max 1.8mm)	± 0.13%		± 0.3%
Edge Curvature	ISO 10545-2	± 0.4% (Max 1.8mm)	± 0.15%		± 0.3%
Warpage	ISO 10545-2	± 0.4% (Max 1.8mm)	± 0.13%		± 0.3%
Surface Quality	ISO 10545-2	Min.95% free from visible defects	> 95% of the tiles free from visible defects when viewed at a distance of 1 m		> 95% of the tiles free from visible defects when viewed at a distance of 1 m
Water Absorption	ISO 10545-3	0,5 % < Ev ≤ 3 % Individual maximum 3.3 %	0,5 % < Ev ≤ 3 % Individual maximum 3.3 %		<6.0%
Modulus of Rupture, MOR (N/mm²)	ISO 10545-4	Minimum 30 Individual minimum 27	Minimum 30 Individual minimum 27		> 22 N/mm²
Abrasion Resistance	ISO 10545-7	PEI Group III ,IV, V	As specified		As specified
Thermal Shock	ISO 10545-9	No visible defects	Resistant		Resistant
Crazing Resistance	ISO 10545-11	No crazing	Resistant		Resistant
Resistance to Acid, Alkalies and Chemicals	ISO 10545-13	No visible defects	No visible defects		Resistant

Note: All 600x1200mm products are of porcelain make


Above Standards covered only First Grade Material.

Certain amount of shade variation is inherent in the manufacture of Ceramic tiles Observed values are average readings of samples tested in the month of Manufacturing of tiles. However actual values may vary from tile to tile. Test certificate is applied for full tiles of above mentioned tiles only. It is not applicable to decorative accessories derived from full tile or trim such as edges, corners, skirting, capping, coves, beds, steps and other accessory pieces.

Packing Details

Dimensions	Tiles / Box	Coverage Area/Box		
סוווופוואוטווא	Tiles / Box	Sq. Mtrs.	Sq. ft.	
600mm x 1200mm	2	1.44	15.50	
600mm x 600mm	4	1.44	15.50	

The reproduction of tiles in this catalogue is restricted to four colour printing only and tiles are not relative in sizes. Conforming to ISO requirements, technical specifications of NITCO tiles are applicable only for first grade / first quality tiles. Please inspect all tiles prior to installation. Company will not entertain complaints once tiles are laid / fixed. Price category & PEI grade may change without any notice. Customers are advised to confirm it before placing order.



Nitco House, Sheth Govindram Jolly Marg, Kanjur Marg (E), Mumbai - 400042. Tel.: +91-22-67521555 | Fax: +91-22-67521500. To Locate the nearest Exclusive Le Studio in your city, Please call Toll free:1800 266 4826 | marketing@nitco.in











